

NKGSB CO-OP BANK LTD

E-CHANNELS DEPARTMENT

INTRODUCTION OF BENEFICIARY BANK ACCOUNT NAME LOOK-UP FACILITY FOR RTGS/NEFT/IMPS SYSTEMS

Introduction of beneficiary bank account name look-up facility for RTGS/NEFT/IMPS Systems

RBI vide their circular RBI/2024-25/99 CO.DPSS.RPPD.No.S987/04.03.001/2024-25 dated December 30, 2024 introduced beneficiary bank account name look-up facility for Real Time Gross Settlement (RTGS) and National Electronic Funds Transfer (NEFT) Systems.

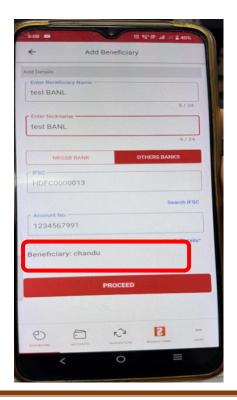
Currently, the Unified Payments Interface (UPI) systems enable a remitter to verify the name of the beneficiary before Initiating transfer. It has been decided to put in place a similar facility that would enable remitter to verify the beneficiary bank account name before initiating a transaction through IMPS/NEFT/RTGS payment

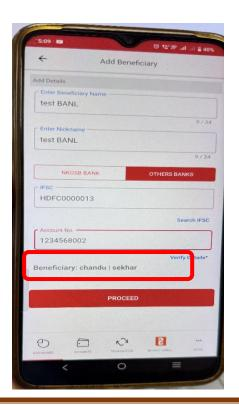
We have now enabled this functionality introduced by RBI for our customers through mobile banking/net banking/branch banking.

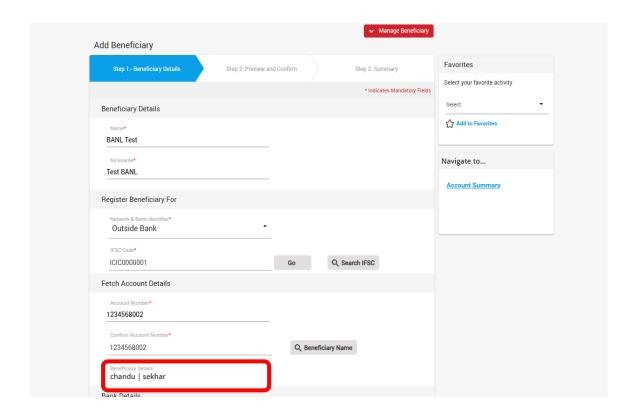
Below are the steps which are required to be carried out while verifying the details of beneficiary through mobile banking/net banking -

1. At the time of Beneficiary addition through mobile banking/net banking:-

While adding beneficiary account details through QuickMobil or QuickNet using IFSC code and account number, customer will have to click on 'verify details' before proceeding further. By this action, system will display the actual name of beneficiary which is registered against his account number at beneficiary bank with names of all joint holders (if any).







2. At the time of funds transfer through (IMPS/RTGS/NEFT):-

When customer wish to transfer funds to the added beneficiary through QuickMobil or QuickNet system will display the actual name of beneficiary which is registered against his account number at beneficiary bank with all joint holder's name (if any).

